MINIATURE TVS ARRAY



DESCRIPTION

The PLW0501D is a transient voltage suppressor array (TVS) designed to protect applications such as wireless telecommunication devices, PCMCIA cards and portable electronics. The PLW0501D is available in a unidirectional configuration with a working voltage of 5.0V and a minimum breakdown voltage of 6.0V. This device is rated for 150 Watt peak pulse power using the $8/20\mu s$ waveform, which is sufficient protection for tertiary type lightning threats at key interface locations.

The PLW0501D is also suited to protect data lines against ESD and EFT. This device meets the IEC 61000-4-2 and IEC 61000-4 requirements. At higher operating frequencies or faster edge rates, insertion loss and signal integrity are a major concern. This device in conjunction with passive components integrated into a TVS/filter network can be used for EMI/RFI protection.

FEATURES

- Compatible with IEC 61000-4-2 (ESD): Air 15kV, Contact 8kV
- Compatible with IEC 61000-4-4 (EFT): 40A, 5/50ns
- 150 Watts Peak Pulse Power per Line (tp = 8/20μs)
- ESD Protection > 25 kilovolts
- Cable Discharge Event (CDE) Protection
- Unidirectional Configuration
- Provides 1 Line of Protection
- RoHS Compliant
- REACH Compliant

MECHANICAL CHARACTERISTICS

- Molded JEDEC DFN-2-0402 Package
- Approximate Weight: 0.8 milligrams
- Lead-Free Pure-Tin Plating (Annealed)
- Solder Reflow Temperature:

Pure-Tin - Sn, 100: 260-270°C

- 8mm Tape and Reel Per EIA Standard 481
- Flammability Rating UL 94V-0

APPLICATIONS

- Ethernet 10/100/1000 Base T
- SMART Phones
- Portable Electronics
- USB Interfaces

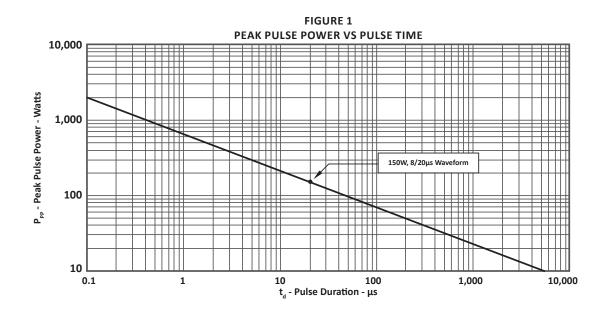
PIN CONFIGURATION



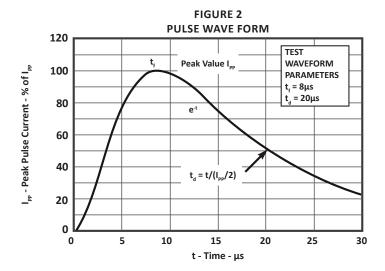
TYPICAL DEVICE CHARACTERISTICS

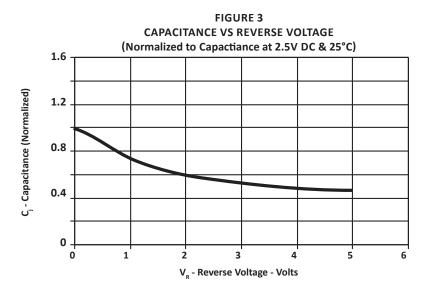
MAXIMUM RATINGS @ 25°C Unless Otherwise Specified							
PARAMETER	SYMBOL	VALUE	UNITS				
Operating Temperature	T _A	-55 to 150	°C				
Storage Temperature	T _{STG}	-55 to 150	°C				
Peak Pulse Power (tp = 8/20μs) - See Figure 1	P _{pp}	150	Watts				
Peak Pulse Current (tp = 8/20μs)	I _{PP}	10	А				
Soldering Temperature for 10 seconds	T _L	265	°C				
Typical Forward Voltage @ 10mA	V _F	0.8	V				

ELECTRICAL CHARACTERISTICS PER LINE @ 25°C Unless Otherwise Specified								
PART NUMBER	DEVICE MARKING	RATED STAND-OFF VOLTAGE	MAXIMUM CLAMPING VOLTAGE (Fig. 2)	MAXIMUM LEAKAGE CURRENT	TYPICAL CAPACITANCE			
		V _{wm} VOLTS	@ 1mA V _(BR) VOLTS	@I _P = 1A V _C VOLTS	@V _{wм} Ι _D μΑ	@0V, 1MHz C pF		
PLW0501D	4	5.0	6.0	9.8	1.0	70		



TYPICAL DEVICE CHARACTERISTICS





TYPICAL DEVICE CHARACTERISTICS

FIGURE 4
8kV POSITIVE ESD CLAMPING WAVEFORM

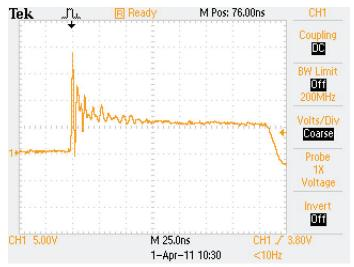


FIGURE 5
8kV NEGATIVE ESD CLAMPING WAVEFORM



05263.R4 3/11 Page 4 <u>www.protekdevices.com</u>



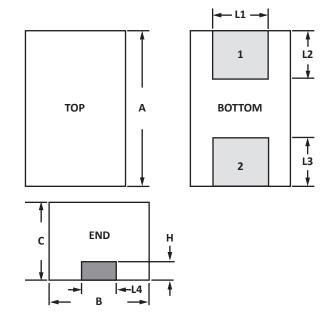
PROJEK DEVICES Only One Name Means ProTek Tion*

DFN-2-0402 PACKAGE INFORMATION

OUTLINE DIMENSIONS								
DIM	MILLIN	IETERS	INCHES					
	MIN	MAX	MIN	MAX				
А	0.99	1.04	0.039	0.041				
В	0.58	0.64	0.023	0.025				
С	0.43	0.48	0.017	0.019				
Н	0.13	0.18	0.005	0.007				
L1	0.28	0.33	0.011	0.013				
L2	0.23	0.28	0.009	0.011				
L3	0.23	0.28	0.009	0.011				
L4	0.18	0.23	0.007	0.009				

NOTES

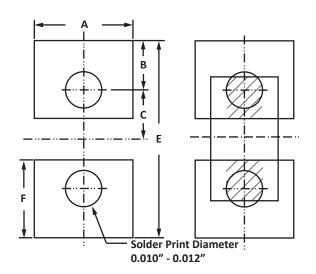
- 1. Dimensioning and tolerances per ANSI Y14.M, 1985.
- 2. Controlling dimension: inches.



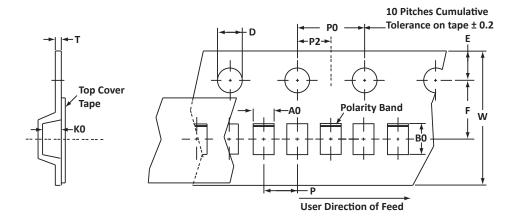
PAD LAYOUT DIMENSIONS							
DIM	MILLIM	IETERS	INCHES				
DIM		MAX	MIN	MAX			
Α	0.737	0.787	0.029	0.031			
В	0.331	0.381	0.013	0.015			
С	0.356	0.406	0.014	0.016			
Е	1.423	1.523	0.056	0.060			
F	0.534	0.584	0.021	0.023			

NOTES

- 1. Controlling dimension: inches.
- 2. Decimal tolerances for mounting pad: ±0.003" (±0.08 mm).



TAPE AND REEL



SPECIFICATIONS												
REEL DIA.	TAPE WIDTH	A0	В0	ко	D	E	F	w	P0	P2	Р	tmax
178mm (7")	8mm	0.70 ± 0.05	1.15 ± 0.05	0.60 ± 0.003	1.55 ± 0.10	1.75 ± 0.10	3.50 ± 0.05	8.00 ± 0.30	4.00 ± 0.10	2.00 ± 0.05	2.00 ± 0.05	0.25

NOTES

- 1. Dimensions are in millimeters.
- 2. Surface mount product is taped and reeled in accordance with EIA-481.
- 3. Empty pocket underneath sprocket holes.
- 4. Suffix T73 = 7" Reel 3,000 pieces per 8mm tape (sprocket hole skipped).
- 5. Marking on Part marking code (see page 2) and polarity band.

Package outline, pad layout and tape specifications per document number 06094.R1 3/11 - Option 1.

ORDERING INFORMATION							
BASE PART NUMBER LEADFREE SUFFIX TAPE SUFFIX QTY/REEL REEL SIZE TUBE QTY							
PLW0501D	-LF	-T73	3,000	7"	n/a		

05263.R4 3/11 Page 6 <u>www.protekdevices.com</u>



COMPANY INFORMATION

COMPANY PROFILE

ProTek Devices, based in Tempe, Arizona USA, is a manufacturer of Transient Voltage Suppression (TVS) products designed specifically for the protection of electronic systems from the effects of lightning, Electrostatic Discharge (ESD), Nuclear Electromagnetic Pulse (NEMP), inductive switching and EMI/RFI. With over 25 years of engineering and manufacturing experience, ProTek designs TVS devices that provide application specific protection solutions for all electronic equipment/systems.

ProTek Devices Analog Products Division, also manufactures analog interface, control, RF and power management products.

CONTACT US

Corporate Headquarters

2929 South Fair Lane Tempe, Arizona 85282 USA

By Telephone

General: 602-431-8101 Sales: 602-414-5109

Customer Service: 602-414-5114

By Fax

General: 602-431-2288

By E-mail:

Sales: sales@protekdevices.com

Customer Service: service@protekdevices.com
Technical Support: support@protekdevices.com

Web

www.protekdevices.com www.protekanalog.com

 ${\tt COPYRIGHT} @ \ ProTek \ Devices \ 2007 - This \ literature \ is \ subject \ to \ all \ applicable \ copyright \ laws \ and \ is \ not \ for \ resale \ in \ any \ manner.$

SPECIFICATIONS: ProTek reserves the right to change the electrical and or mechanical characteristics described herein without notice.

DESIGN CHANGES: ProTek reserves the right to discontinue product lines without notice and that the final judgement concerning selection and specifications is the buyer's and that in furnishing engineering and technical assistance. ProTek assumes no responsibility with respect to the selection or specifications of such products. ProTek makes no warranty, representation or guarantee regarding the suitability of its products for any particular purpose, nor does ProTek assume any liability arising out of the application or use of any product or circuit and specifically disclaims any and all liability without limitation special, consequential or incidental damages.

LIFE SUPPORT POLICY: ProTek Devices products are not authorized for use in life support systems without written consent from the factory.